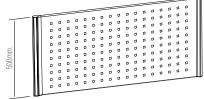
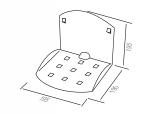




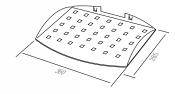
CODE	DESCRIPTION					V	VIDTH (n	nm)
ETS1200	TOOL SCREEN	TO SI	JIT DE	SK		1	200	
ETS1400	TOOL SCREEN	TO SI	JIT DE	SK		1	400	
ETS1600	TOOL SCREEN	TO SI	JIT DE	SK		1	600	
ETS1800	TOOL SCREEN	TO SI	JIT DE	SK		1	800	
							Î	
n		0 0		, , ,	0 0 0	0		



EDASS PHONE/SPEAKER SHELF (PER PAIR)



EDATRAY LETTER TRAY (PER PAIR)



### COLOUR



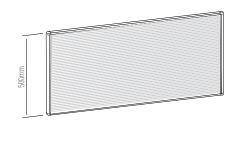
SILVER

# TOOL SCREEN

Tool Screens can be fitted to desks either permanently, by drilling the desktop and fitting mounting pins (refer to Page 11.), or temporarily by using the desk clamp. Tool Screens are perforated steel sheets with a regular square hole pattern. They serve to divide work areas, define personal space and provide limited privacy.

By adding accessory shelves and trays you can add extra layers and a vertical dimension to your workstation. Being powder coated steel, magnetic buttons allow you to pin notices and reminders to your space.

CODE	DESCRIPTION	WIDTH (mm)
FDICE0805	ICESCREEN TO SUIT DESK	800
FDICE0905	ICESCREEN TO SUIT DESK	900
FDICE1205	ICESCREEN TO SUIT DESK	1200
FDICE1405	ICESCREEN TO SUIT DESK	1400
FDICE1505	ICESCREEN TO SUIT DESK	1500
FDICE1605	ICESCREEN TO SUIT DESK	1600
FDICE1805	ICESCREEN TO SUIT DESK	1800



COLOUR

FROSTED



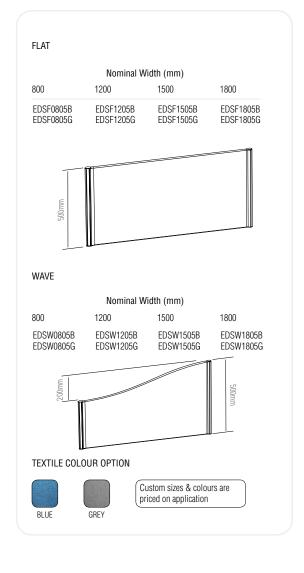
## **ICESCREEN**

range of sizes that can fit to the rear or side of a desk to neatly divide space. They are the perfect way of dressing up your office and providing a little privacy.

lcescreens quickly mount to any desk (see fitting page 11 for best method of attaching your icescreen) to provide a translucent screen between workers, while still maintaining personal contact.

While colleagues can tell you are at your desk, Icescreens make it difficult for them to pry on you and your work. lcescreens still let the ambient light shine through. That means you will not have to add to lighting bills or add specific task lighting. lcescreens provide the right balance between the privacy of sectioned offices/cubicles with the efficiency and communication advantages of the open plan office.





Desk screens mount directly onto a desktop to provide visual barriers and pinnable surfaces. They can be mounted either on a pin (drilling of desk required), or with a clamp (no drilling required).

Sylex e-Screens can be used for different needs and can suit multiple requirements such as:

- All office environments
- Classrooms & Schools
- Halls & sales presentations
- Reception areas
- Libraries
- Seminars & conferences

CODE	HEIGHT (mm)	WIDTH (mm)	COLOUR
FDM0B0915BL FDM0B0915GR FDM0B1215BL FDM0B1215GR FDM0B0918BL FDM0B0918GR FDM0B1218BL FDM0B1218GR	1500 1500 1500 1500 1500 1800 1800 1800	900 900 1200 1200 900 900 900 1200 1200	BLUE GREY BLUE GREY BLUE GREY BLUE GREY









Custom sizes & colours are priced on application



## e - SCREENS MOBILE

e-SCREENS MOBILE are suitable for creating partitions for your work space. The product is designed for a constantly changing environment to provide order, privacy and versatility.

This is a perfect product for:
- Schools - H

- Halls
- Reception areas
- Conference rooms
- Libraries
- Trade shows



e - SCREENS FLOOR

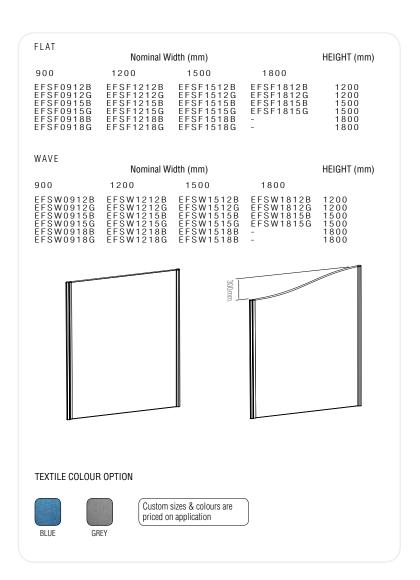
e-SCREENS are a flexible, easily changeable screening system. They are the alternative to tradesman installed permanent or semi-permanent screens.

More options are available to create stability for a free standing screen. Refer to fitting reference page 11, detail F. e-SCREENS can also be mounted directly onto the desk by using (A) parallel bracket or a perpendicular bracket as illustrated above.

These brackets not only create further stability if needed but also give you the option of removing a desk leg for your comfort.

Refer to next page for clarity.

# FREE TO CHANGE





SYLEX UNIVERSAL POST

1 WAY



3 WAY

4 WAY



E-SCREEN CAN BE MOUNTED DIRECTLY ONTO THE WALL USING A WALL STARTER




FULL LENGTH SHELVES CAN BE AT-TACHED ON TO THE E-SCREENS



CUSTOM LENGTH SHELVES ARE AVAILABLE TO HANG OFF E-SCREEN



BRACKETS GIVE THE USER THE OPTION OF REMOVING THE DESK LEGS




### OFFICE CONFIGURATIONS

Users can quickly and simply remove the universal joining post and change the configurations of their screens. Because there is only one basic universal joining post, you can change the entire layout of your office without needing extra parts or expert help. Join 2 way, 3 way or 4 way at any right angle all

with the same joiner. Each floor screen comes with the universal joiner at one end. There is no need to specify or lock into a particular configuration.

As soon as you create a 90 degree corner e-screens become stable and free-

standing, for creating long straight runs we recommend either a small 'return' piece or bracing to existing furniture with optional brackets. e-SCREENS are slightly elevated with an adjustable glide allowing for height adjustments in out of level floors and to create a cable pass-through.



### **GREAT DIVIDER**

Great Dividers are a brand new rolling wall system for flexibly dividing space and providing effective visual and acoustic barriers. While providing excellent space division, when not being used they simply fold up and roll away in seconds into a compact and storable unit. Great Dividers are a completely modular system allowing you to add panels to create the length of divide you need, up to 7.5 metres long. For even longer configurations units can be ganged together.

Great Dividers come in two heights: 1820mm high (6 foot) or 2438mm high (8 foot). While the most popular version is the blue fabric wall, there is also the option of a pair of dry-erase whiteboard wall panels.

Great Divider fabric panels are pinnable with a soft substrate, which also aids sound attenuation.



CODE DESCRIPTION HEIGHT (mm) SURFACE FDGRDSTART24BL GREAT DIVIDER STARTER PANEL 2438 BLUE FABRIC 1820 FDGRDSTART18BL GREAT DIVIDER STARTER PANEL BLUE FABRIC FDGRDADDON24BL GREAT DIVIDER ADD-ON PANEL 2438 BLUE FABRIC FDGRDADDON24WB GREAT DIVIDER ADD-ON PANEL 2438 WHITEBOARD FDGRDADDON18BL GREAT DIVIDER ADD-ON PANEL 1820 BLUE FABRIC FDGRDADDON18WB GREAT DIVIDER ADD-ON PANEL 1820 WHITEBOARD

TEXTILE AND SURFACE COLOUR OPTION





BLUE

WHITE BOARD

### Starter Set



### Add-on panels



### Starter Set

The base unit is the Starter Set which comes ready to use and consists of 3 wall panels (2 x 850mm & 1 x 820mm wide) and two perpendicular end panels (700mm wide). Starter Sets are complete and ready to use, or ready to be added to with add-on panels. The end panels of Starter Sets include locking casters

for added stability. The castors are attached to 18-gauge steel legs with an innovative spring suspension system that keeps the panels level on any surface.

### Add-on panels

Add-on panels come in hinged pairs, with each panel measuring 820mm wide. Like the Starter Sets there are two heights: 1820mm high (6 foot) or 2438mm high (8 foot). The optional dry-erase whiteboard features a high pressure laminate dry-erase surface that provides smooth writability, easy erasability

and exceptional durability. Up to 3 pairs of Add-on panels can be joined to each Starter Set to create large-format flexible walls, up to 7.5m long. For even longer configurations units can be ganged together. A 4-piece ganging kit link sets together. One set of four is required for each pair of end panels to be joined together.







CODE DESCRIPTION FDP1818BF 6 PANEL SCREEN BLUE FELT FDP1818GF 6 PANEL SCREEN GREY FELT FDP2418BF 8 PANEL SCREEN BLUE FELT FDP2418GF 8 PANEL SCREEN GREY FELT FDP3018BF 10 PANEL SCREEN BLUE FELT FDP3018GF 10 PANEL SCREEN GREY FELT ILLUSTRATION OF 1 PANEL

TEXTILE COLOUR OPTION





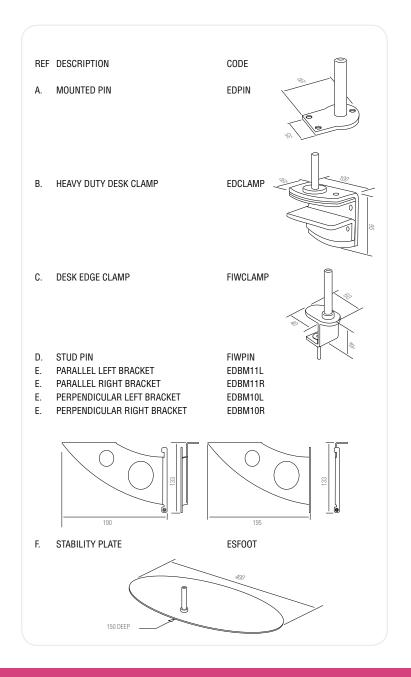
BLUE


tough anodized aluminium frames. They can be unpacked and ate moveable displays or to separate work areas. The panels are fitted with velcro compatible loop nylon panel coverings in either blue or grey.

comes in a durable nylon bag for easy transportation and convenient storage. Simply unfold the panels and your display kit is ready to use

### APPLICATION

- -Long distance marketing events and sales presentations
- -In-store or showroom displays and demonstrations















### FITTING MADE EASY

- (A) Mounted Pin can be placed at any point on the surface of a Sylex desk to mount selected screens. 2 Mounting pins are needed to mount the 1 screen and are fixed with screws.
- (B) Heavy Duty Desk Clamp is a more robust fitting solution which is clamped and tightened at the edge of any Sylex desk. This product suites 25-33mm table thickness
- © Desk Edge Clamp centres the screens over two adjoining desks. This product suites 25-33mm table thickness
- U Stud Pin is designed to penetrate thro ugh a predrilled hole on the new Sylex range. This solution becomes completely hidden under the selected screen
- ets are designed to permanently fix floor & desk e-screens onto desks. The bracket can also replace certain desk legs to provide more human leg space.
- (F) Stability Plate can be fitted under floor screens to provide further stability if needed to a single protruded screen.




## TOOLBAR - SINGLE

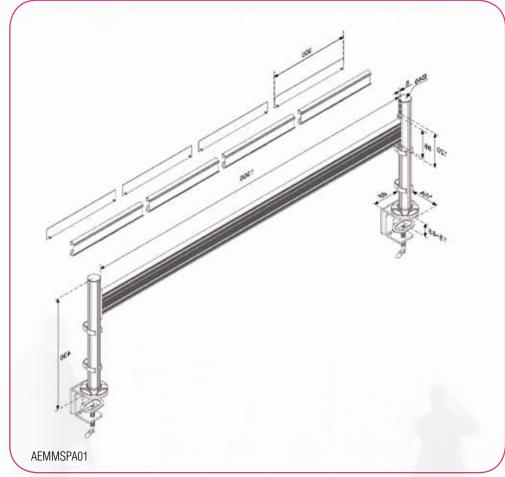
Toolbar is designed to mount directly on desks to provide further mounting areas for digital displays such as computer monitors and other flat screen applications. This product creates an additional workspace dimension that allows you to not only create a frontal screen arrangement but also provides you with customised accessories to manage your office equipment and documentations. Made from high quality aluminium and suitable for desk thickness from 15-85mm makes this product

an attractive workspace solution. The Toolbar contains grooves which houses adjustable fixtures to allow you to move your displays freely.

Not only does this product provide your workspace with display solutions it also incorporated a complete cable organiser on the rear to neatly route upto 6 x 8mm cables.








## TOOLBAR SPECS

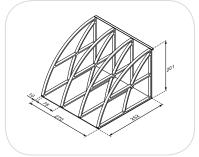


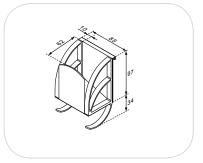


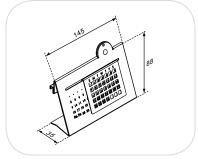


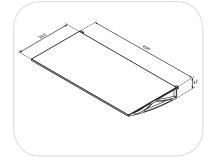


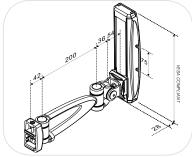












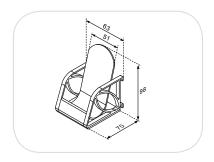


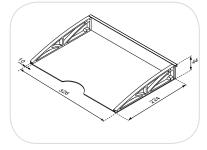


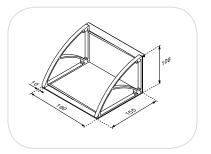


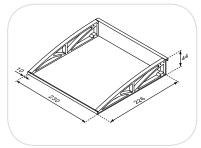














### TOOLBAR ACCESSORIES

AEOMSFILE FILE HOLDER Provide storage convenience for your

AEOMSMOB MOBILE HOLDER Place mobile phone within easy reach

AEOMSPEN PEN & GADGET CUP AEOMSCAL CALENDAR Handy cup keeps pens within reach and includes headphone hangers

AEOMSPAPER PAPER HOLDER keep your working environment tidy

Month, Week and date display

AEOMSCD CD HOLDER Handy storage for DVD's and CD's AEOMSSHELF SHELF Handy storage or display for personal items and office tools

AEOMSTELE TELEPHONE CADDY AEOMSCOPY COPY HOLDER


LA-68-2T MOUNT BRACKET Designed to mount monitors with a height adjustable mechanism

Anti-slip design can clip papers without slipping

NSW - Head Office 4-6 Bentley Street Wetherill Park 2164 Ph: 61 2 9756 4988 Fax: 61 2 9756 4991 VIC 27 MacBeth Street Braeside 3195 Ph: 61 3 95878628 Fax: 61 3 95878691 QLD 4/272 Lavarack Avenue Eagle Farm 4009 Ph: 61 7 3260 2060 Fax: 61 7 3260 2070 WA 3 Pusey Road Jandakot 6164 Ph: 61 8 9417 4007 Fax: 61 8 9417 4009 AUCKLAND N.Z (N.Z. National enquires) 55A Druce's Rd. Manukau City Ph: 64 9 2621429 Fax: 64 9 2621434



### www.sylexergonomics.com



Official Sylex Dealer