

ASPIRE

Stylish & Contemporary



ASPIRE

Aspire's stylish lines & contemporary finishes go hand in hand with the high standards of quality expected from Australia's leading commercial furniture manufacturer.

The range boasts a variety of functional designs that can be tailored to make the most of your available space.

When it comes to your next office fit out, from inspiration to aspiration to success, Aspire is with you every step of the way.

Additional features include:

- · Modern design and function
- Soft close drawers & doors
- · Floating top detail
- Adjustable Feet
- 25mm Tops, Ends and Bookcase Shelves
- · Finished in 2mm High Impact ABS edging
- Ease of assembly allowing flat pack storage or shipment
- 10 year guarantee (see website for full details)

ISO 9001 Accredited Quality Management System

ISO 14001 Accredited Environmental Management System





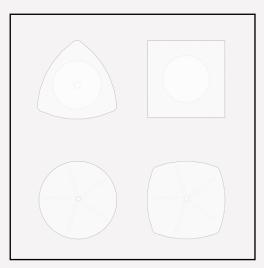


MEETING TABLES

Pictured in Seasoned Oak, Licorice Linea, Rural Oak & Oyster Linea

'Round' top is mounted to a 5-way base in chrome 'Square' top is mounted to a round base in black 'Quad' top is mounted to a 5-way base in black 'Tri' top is mounted to a round base in chrome

Functional design, extensive range of colour and base combination options







BOAT SHAPED, RECTANGULAR, BOW END & ELLIPTICAL BOARD ROOM TABLES

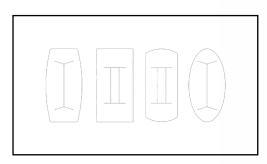
Pictured in Alaskan, Burnished Wood, Milano Walnut & Raw Birchply

'Bow End' & 'Rectangular' sit atop matching H-Base while 'Boat Shaped' & 'Elliptical' sit atop a twin end base

DIMENSIONS AS SHOWN

L: 2400 **W**: 1200 **H**: 720

Aspire board room tables offer generous space for meeting and collaboration











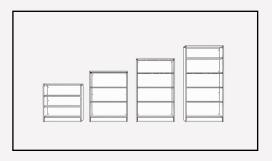
BOOKCASE & BOOKCASE W/ DIVIDER

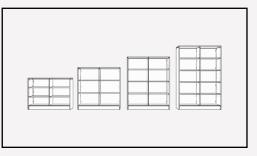
Pictured in Olympia Blue, Pillarbox & Olympia Yellow

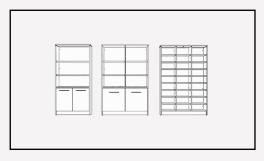
> BOOKCASE SIZING W: 900-1800

W: 900-1800 H: 900-2100 D: 300-600

Adjustable shelves standard










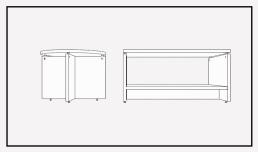
RECTANGULAR COFFEE TABLE W/ MAGAZINE SHELF & ROUND COFFEE TABLE

Pictured in Classic Oak

Simple, sturdy designs for meeting and interaction

Rectangular coffee table includes in-built storage shelf for magazines, books and more





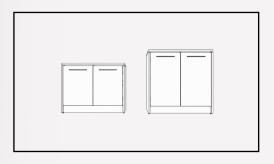


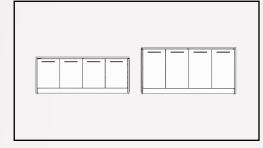
HINGED DOOR CREDENZAS

Pictured in Jarrah Legno

Aspire credenzas offer convenient and generous storage for all your office supplies and accessories

Sliding door credenzas are crafted with Australian Made Trolla Roller Tracks while hinged door models all include soft close hinges









1 DOOR, 2 DOOR & HALF DOOR HINGED DOOR CUPBOARDS

Pictured in Soft Walnut

Aspire cupboards provide generous storage and privacy

Soft close hinges are included on all doors - optional locks for extra security

Coat cupboards include a hat shelf and & chrome hanging rail







KIDNEY SHAPED DESK W/ 4 DRAWER MOBILE PED

Pictured in Classic Oak

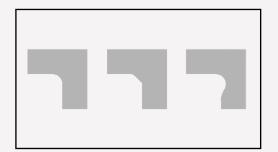
DIMENSIONS AS SHOWN


L: 1800 W: 1800 H: 720 D: 750

Aspire's range of corner work stations form a practical and functional platform to work on

Available in many size colour, size and shape combinations

Optional fixed pedestal includes soft close drawers








P-END DESK LEFT HAND IN W/ RIGHT HAND SIDE OPEN RETURN

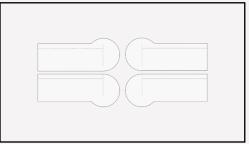
Pictured in Blackened Elm

The Aspire P-END desk enables the ability to meet and converse at your personal desk

Adding an open return is a simple and effective way to significantly increase space and create a dynamic work top

Likewise for the straight desk, a simple but effective design allows you to excel without complication









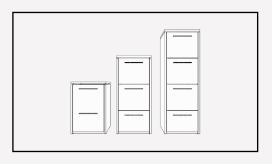


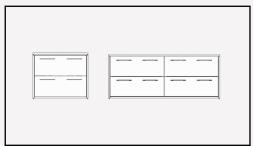
2, 3 & 4 DRAWER FILING CABINETS & DOUBLE WIDTH FILE DRAWERS

Pictured in Fox Teakwood

Aspire filing cabinets and double width file drawers help you to maximise organisation while maintaining easy accessibility

With soft closing, heavy duty full extension runners and full box drawers these units are as durable as they are practical







4 HINGED DOOR HUTCH

+ FILE BANK 4 x 2

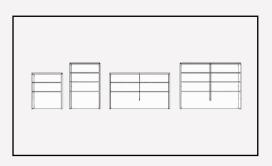
Pictured in Natural Walnut

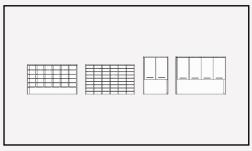
OVERALL DIMENSIONS

H: 2100 L: 1808 D: 600

Hutches are a great option for providing additional storage to a work space

Available with either open adjustable shelving or with soft close hinged doors, Aspire hutches are highly customisable and versatile









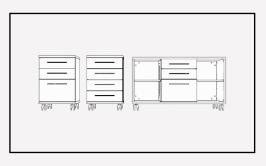
MOBILE 2+1 DRAWER PED, 4 DRAWER PED & MOBILE CADDY

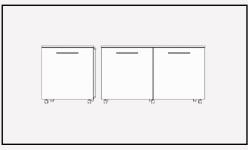
Pictured in Silver Ash

A powerful organising and storage tool, mobile pedestals and cupboards afford you easy access

Optional locks increase privacy and security for your belongings or important items. All mobiles come with soft close drawers and hinges











ASPIRE HANDLE 224MM CENTRES

Standard Option

OVERALL SIZE

L: 248

D: 25

H: 10

2020 STANDARD COLOURS











ALASKAN





ARIES





TORNADO





RAW BIRCHPLY



MILKWOOD

CURLY BIRCH

SEASONED OAK



OYSTER LINEA



















RURAL OAK







MILANO WALNUT

BLACKENED ELM







ZINCWORKS



LICORICE LINEA



















FOSSIL

MANDARIN







OLYMPIA YELLOW











CHARCOAL

PILLARBOX



ASPIRE

Cable Entry Covers & Fixing Lugs



MDC STANDARD COLOUR

CABLE ENTRY COVER COLOUR



mdesk.com.au

Please note that all renders are only indicative of Laminex & Polytec Commercial Palettes. Swatch samples should be used for true likeness. MDC reserves the right to change specification without notice.